Breakout Session 8: Track B

AI/ML Ready mHealth and Wearables Data for Dyadic HCT

Dr. Vibhuti Gupta Assistant Professor, School of Applied Computational Sciences, Meharry Medical College

AI/ML Ready mHealth and Wearables Data for Dyadic HCT

Rajnish Kumar PhD



Postdoctoral Fellow

Choi Lab | University of Michigan

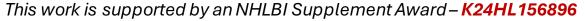
Blood and Marrow Transplantation Program

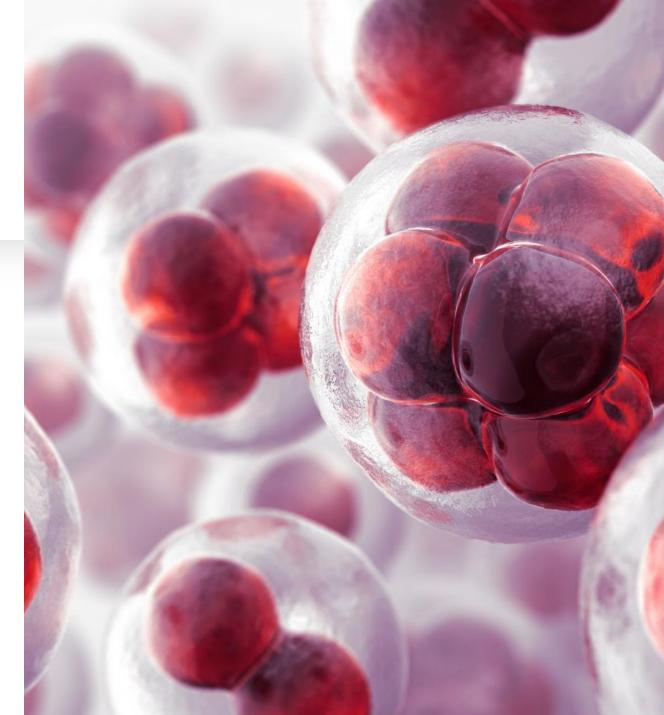
Vibhuti Gupta PhD



Assistant Professor

Meharry Medical College





Talk Outline

- mHealth Study Overview
- Research aims
- Preprocessing Pipeline
- Results
- Challenges

Project Objective

- To utilize pre-processing procedures and develop novel methods to enrich the quality of data, captured from smartphone sensors and wearable devices to make it ready for AI/ML applications.
- Share the processed data and developed methods through repositories, and knowledge bases to enhance the ethical re-use of data for AI/ML applications.

Study Population: Hematopoietic Cell Transplantation



Hematopoietic cell transplantation is an important therapeutic option for a number of blood diseases.



The treatment is intense and requires a dedicated 24/7 care partner for at least the first ~100-days of treatment.



Care partners are often considered "hidden patients" given the immense burden that they carry (i.e., managing medications, appointments).

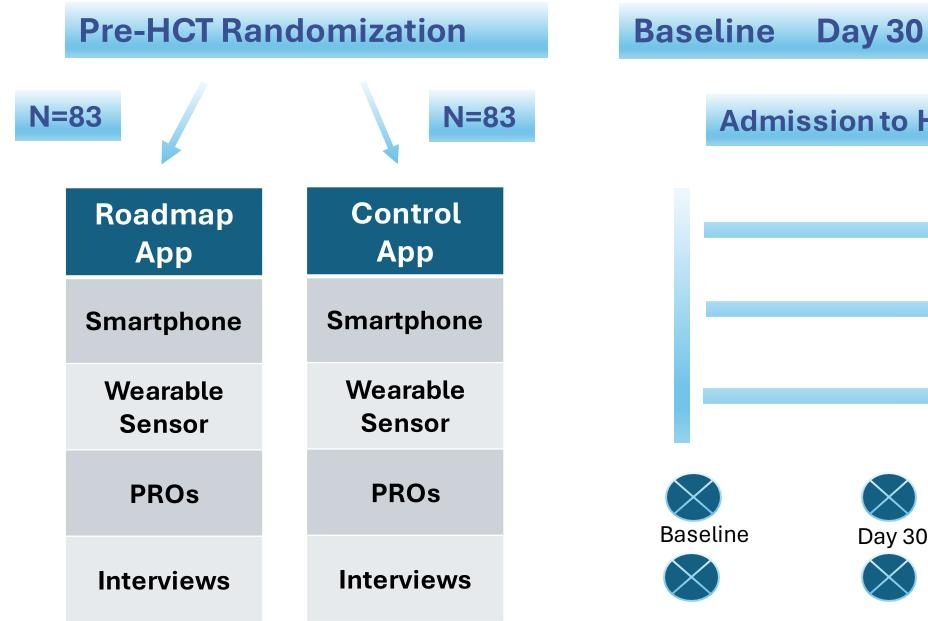


It is not uncommon for care partners themselves to experience adverse physical and mental health.



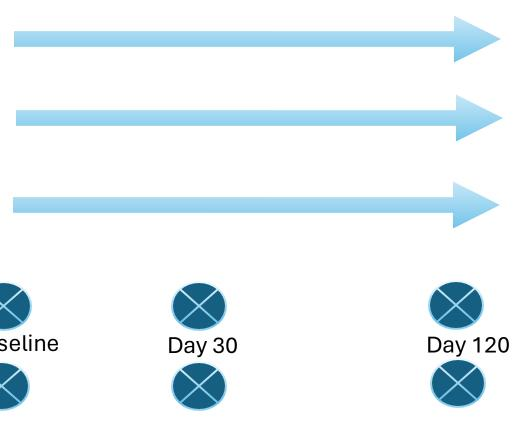
Roadmap app

- Choi Team developed a multi-component app, called **BMT Roadmap**, targeting care partners and their patients
- Multi-component app compatible with iOS and Android:
 - Positive Activity Features
 - Chat Forum
 - Graphs (mood, sleep, steps-past week data)
 - Integrates with Fitbit Charge devices



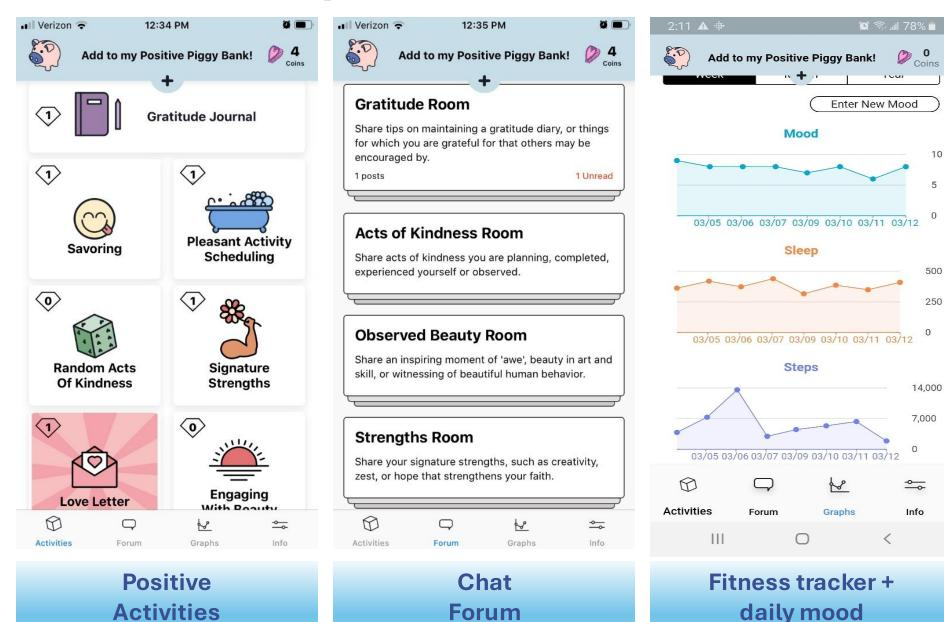
Day 120

Admission to HCT Unit



ClinicalTrials.gov NCT04094844

BMT Roadmap



🛛 Verizon 🗢	12:56 PM	🖉 🕑 69% 🔳 '		
	Add to my Positive Piggy Banl	k! D 1 Coins		
Settings				
About this	>			
Frequently	>			
Review Co	>			
Fitbit (cor	>			
Debug		>		
Resources				
Caregiver	>			
Caregiver	>			
Caregiver's Guide for Physical Activity				
Caregiver's Guide for Social Support, > Resources, and Links				
Caregiver Symptom	>			
Caregiver Hematopo	iatric >			
\square	Q 12	-		
Activities	Forum Graphs	Info		

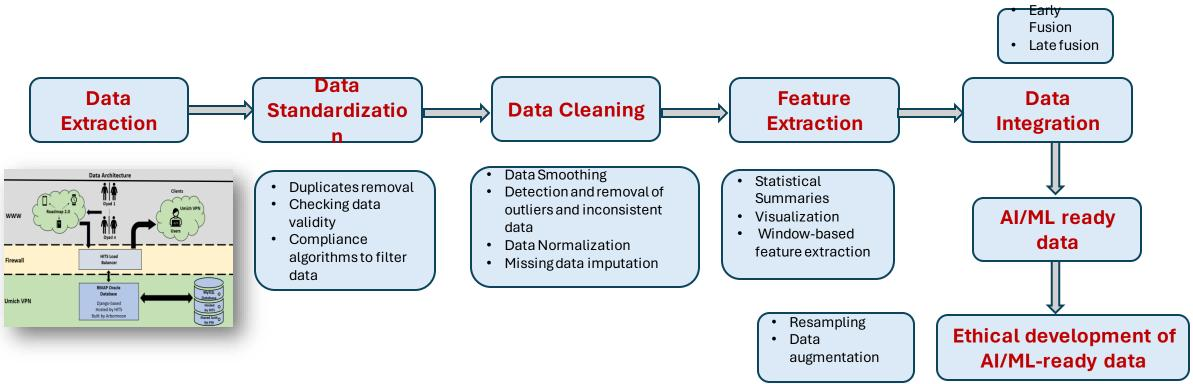
Resources

Specific Aims

in

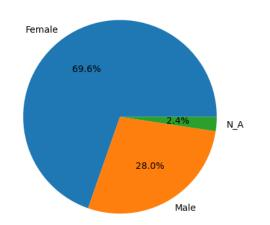
- Aim 1: To develop high-quality mHealth datasets for AI/ML applications
 - HCT research. Activities to support this aim include:
 - Pre-processing procedures and developing automated and scalable methods for efficient data cleaning
 - Integrating data from disparate sources to make it ready for applying AI/ML techniques for required project outcomes
 - Developing novel techniques to reduce biases in the data for advancing the ethical development of AI-ready data

Overall Preprocessing Pipeline



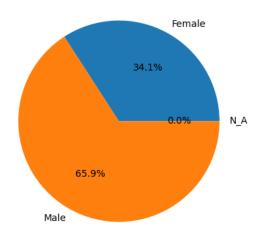
Data Description and

Caregivers overall gender distribution

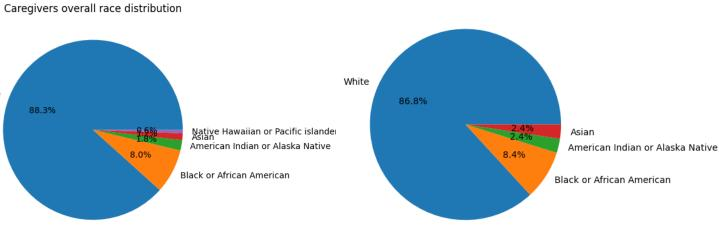


White

Patients overall gender distribution



Patients overall race distribution



- Data collected from Michigan Medicine from an existing mHealth randomized clinical trial (NCT040984844)
 - September 2020 July 2023
 - 166 Caregivers and 166 patients' data
- Fitbit data
 - Heart rate -
 - Sleep
 - Steps
- Data from Roadmap App
 - Survey
 - Patient-reported outcomes (baseline, daily, monthly)
 - Mood

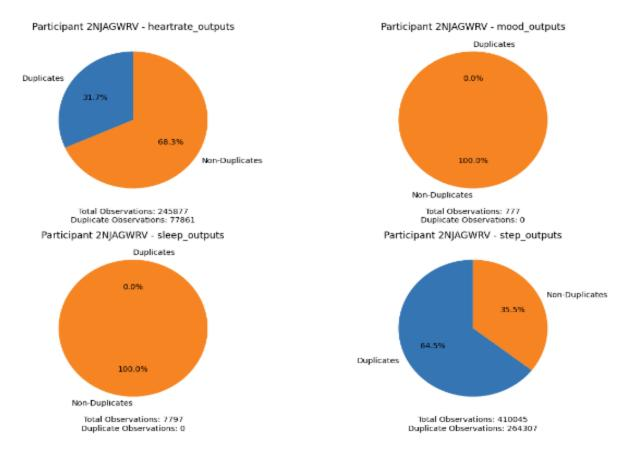
Fitbit Data

- We observe **506,517,679** observations across all **323** participants
 - **Steps:** 417,003,290 observations across all 323 participants
 - **Sleep:** 3,075,687 observations across all 323 participants
 - Mood: 381,164 observations across all
 323 participants
 - Heartrate: 86,057,538 observations
 across all 323 participants

Highlights on data preprocessing

Data Duplicates

- A total of 45.67 % of the data is duplicate data without any statistical replacement in the data **Steps**
- A total of 48.3 % are duplicates **Sleep**
- A total of 0% are duplicates
 Mood
- A total of 0.01% are duplicates **Heartrate**
- A total of 34.55% are duplicates



Highlights on data preprocessing

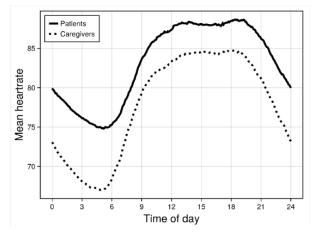
Data Standardization

- Developed compliance algorithms to filter the data based on data validity and compliance
- Applied to average daily step count and average daily heart rate data

Metrics for compliance

- Wear time: Ratio of the number of minutes registered heart rate and total minutes for a day
- Validity: A valid day corresponded to a day that met a certain criterion and was kept for analysis. Three definitions:
 - (None) all days were considered valid
 - (StepCount1000) a day was valid if the step count registered for that day was greater than 1,000
 - (WearTime80) a day was valid if the wear time that day (24 hrs) was greater than 80%

Some preliminary dyadic Heart rate observation



Mean HR trajectories for patients and caregivers

- Factor analysis was done to identify the strongest dyadic components while preserving individual explained variation.
- Objective function included that of canonical correlation analysis along with principal component analysis of patients and caregiver groups separately.





New Publication

Dyadic and Individual Variation in 24-Hour Heart Rates of Cancer Patients and Their Caregivers

Authors: Rajnish Kumar, Junhan Fu, Bengie L. Ortiz, Xiao Cao, Kerby Shedden and Sung Won Choi

Bioengineering 2024, 11(1), 95; https://doi.org/10.3390/bioengineering11010095

Key points:

- Heart rate data from cancer patients and their caregivers uncovered unique patterns with link to demographic, environmental, psychological, and clinical variables.
- Five factors of dyadic and individual heart rate patterns were identified using dimensionality reduction approaches.
- Interestingly, higher mood in cancer patients corresponded with earlier heart rate decrease in the morning and increase during the afternoon.



Bioengineering, ISSN 2306-5354, IF 4.6 Rapid Publication

5 12 15 Time of day e 12 15 16 21 Time of day

24-HR Clock



Specific Aims

- Aim 2: To share the processed data and developed methods for AI/ML and mHealth research community. Activities to support this aim include:
 - Documentation for the processed data
 - Developing data dictionary for the processed data
 - Processed data is shared through secure data repositories and knowledge bases
 - Data and methods will be released through Michigan Deep blue repository and Github

Challenges

- High dimensional data
- Frequent and irregular data sparsity
- Compliance issues
- Multiple device IDs for several participants

Conclusion and Future Work

- The wearables data is messy, high-dimensional, and requires a lot of effort to preprocess and enrich the data quality.
- We are currently working on developing the methods to preprocess data
- A systematic review paper is under review to list the preprocessing techniques used to improve the data quality in mHealth studies in cancer.
- An empirical data analytics paper showing our findings is in progress
- We will apply AI/ML techniques once data is ready to understand the mental health behavior using physiological parameters from wearables.

Acknowledgements

PI* & Co-Investigators	Postdoctoral Fellows	Research Coordinators
Sung Won Choi MD MS*	Rajnish Kumar PhD	Uma Subrayan MS
Vibhuti Gupta PhD	Bengie Ortiz Del Valle PhD	Michaela Carter BS
Debra Barton PhD RN	Jonathan Tyler PhD	Caroline Clingan BS
Tom Braun PhD	Chris Flora PhD	Christine Cislo BS
Noelle Carlozzi PhD	Amanda Johnson MD	Funding Sources
David Hanauer MD MS	Graduate Students	NHLBI (R01HL146354)
Afton Hassett PsyD	Caleb Mayer PhD	AHRQ (R21HS023613)
InstitutionalSupport	Jiyoun Shin PhD	NHLBI (K24HL156896)
Rogel Cancer Center	Biostatistician	Edith S Briskin/
BMT Program	Xiao Cao MS	Shirley K Schlafer Research Professorship & Taubman Medical Research Institute
Thank you to all of our	Data Manager	
patients and caregivers!	Michelle Rozwadowski BS	